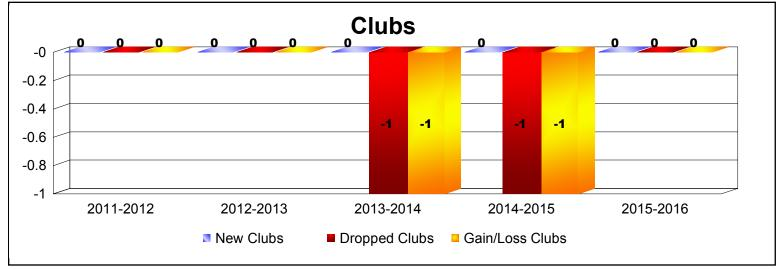
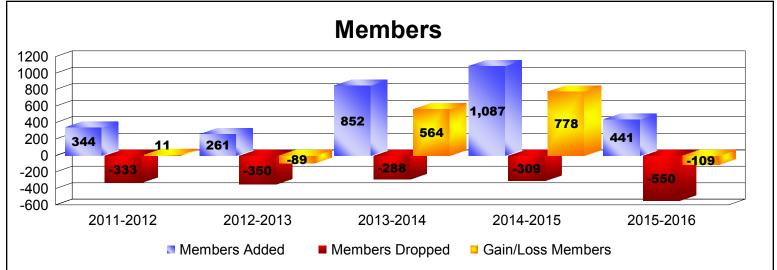
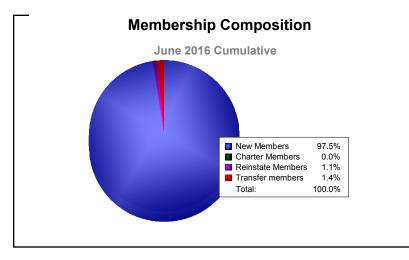
District 337 C

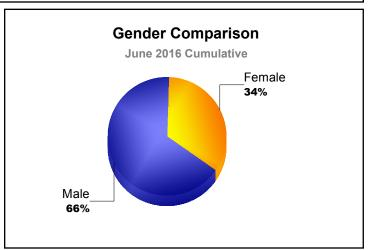
As of June 2016 Cumulative

Year	New Clubs	Dropped Clubs	Gain/ Loss Clubs	New Members	Charter Members	Reinstate Members	Transfer Members	Total Member Added	Total Members Dropped	Gain/ Loss Members
2011-2012	0	0	0	332	0	8	4	344	-333	11
2012-2013	0	0	0	253	0	5	3	261	-350	-89
2013-2014	0	-1	-1	837	0	7	8	852	-288	564
2014-2015	0	-1	-1	1077	0	9	1	1087	-309	778
2015-2016	0	0	0	430	0	5	6	441	-550	-109
Average	0	0	0	586	0	7	4	597	-366	231









MBR0065 Page 1 of 1 9/15/2016 10:43:55AM